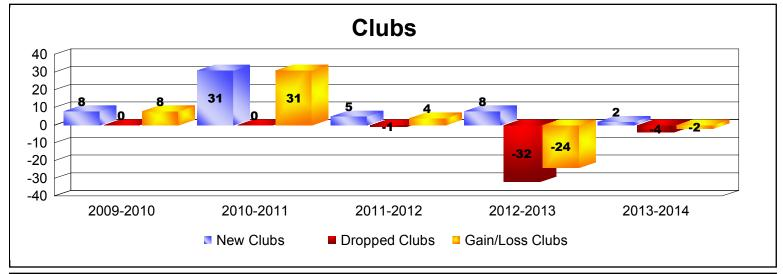
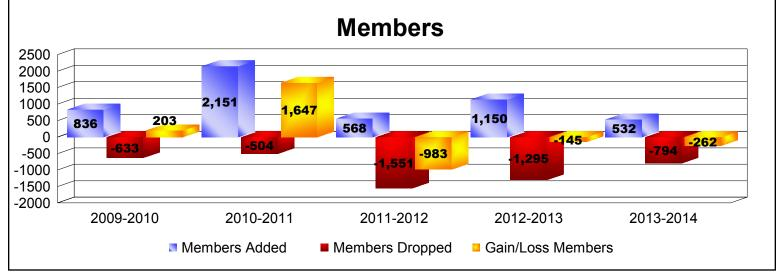
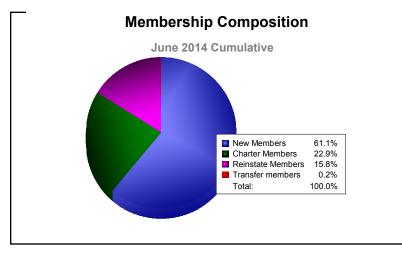
District 316 F

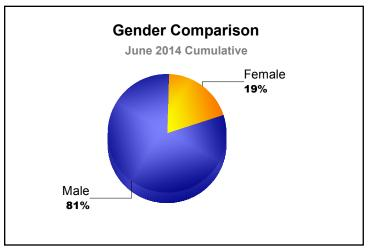
As of June 2014 Cumulative

Year	New Clubs	Dropped Clubs	Gain/ Loss Clubs	New Members	Charter Members	Reinstate Members	Transfer Members	Total Member Added	Total Members Dropped	Gain/ Loss Members
2009-2010	8	0	8	536	200	83	17	836	-633	203
2010-2011	31	0	31	1155	974	18	4	2151	-504	1647
2011-2012	5	-1	4	304	139	118	7	568	-1551	-983
2012-2013	8	-32	-24	596	191	117	246	1150	-1295	-145
2013-2014	2	-4	-2	325	122	84	1	532	-794	-262
Average	11	-7	3	583	325	84	55	1047	-955	92









MBR0065 Page 1 of 1 9/2/2014 12:31:29PM